Emergency disaster shelters

FEMA & Red Cross applications

Construction site offices and worker housing

Mining worker offices and worker housing

Worker housing for off-shore gas and oil drilling rigs

Mancamps

Worker housing for farms, vineyards, agriculture, etc.

Hunting and fishing camp lodging

Homeless shelters

Work shops

Artist studios

Home child care centers

Guest cabins

Portable press rooms for event coverage

VIP lounges for special events

Extreme weather shelters

Farm workshops

Tack rooms

Storm shelters

Portable medical clinics

Migrant worker temporary housing

Sleeping quarters for forest service fire fighters

Remote security outposts

Ecological campsites

Instant Mother-In-Law cottages

Portable emergency clinics

Temporary classrooms

Refugee camps

Overflow housing for low-risk prisoners

On-site half-way housing for penal system

Worker housing for the construction of pipelines

Military and police command posts and offices

Storage for FBI, DEA and Police evidence

Safari camps

Temporary student dorms

Game rooms

Music studios

Exercise rooms

Housing for workers and actors for remote film productions

Floating shelters with pontoons added

Housing for workers when building new airports

Housing for workers on railroad projects

Underground bomb shelters

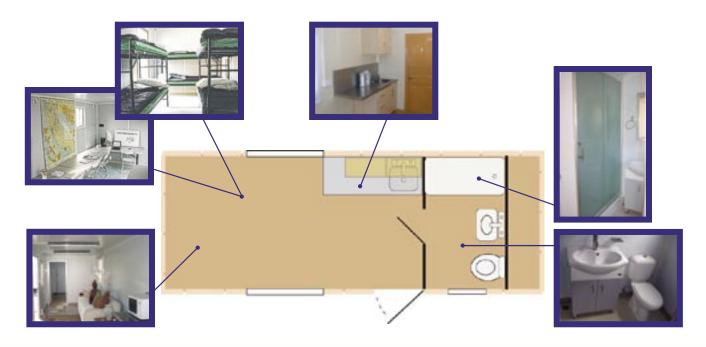
Survival shelters

Race track offices or lounges

Wine cellars/tasting rooms

Drafting and design offices

Housing for border patrol



Distributed By:



www.GlobalPortableBuildings.com info@GlobalPortableBuildings.com 3000 B Dutton Avenue, Santa Rosa, California 95407 USA Tel 707 547 0840 Fax 707 577 8649



Global Portable Buildings, Inc. manufactures rugged, easily transportable, multi-purpose, new buildings designed for a wide range of uses, in virtually any environment or location.

Basic Features

- Durable, heavy duty steel construction to ISO standards
- Large, 5mm-thick windows with screens, blinds, removable metal window shutters
- Fully finished rigid 2" insulated walls and ceilings
- Utility room with shelf
- Transportable by truck, rail, ship, helicopter or air cargo plane
- Requires no foundation; can withstand up to 100 MPH winds without anchoring, and Category 5 hurricane winds with anchoring
- Can also withstand tornadoes, earthquakes and other natural disasters


Electrical Features

- Complete 110v/220v electrical system with fluorescent light fixtures (3 per 20' and 6 per 40'), wall plug receptacles, etc.
- Extraction fan with on/off switch
- Telephone connection with standard modular hookup













Complete bathroom and kitchen for the 20' and 40' • Toilet with plumbing and toilet paper holder • Bathroom wall with sliding door

- Shower with plumbing and towel rack
- Glass sliding shower door
- Bathroom sink with plumbing, hot and cold faucet, and towel rack
- Vanity wall cabinet with mirrored door above the sink
 Kitchen counter 24" x 72" with backwall splash guard
 Kitchen sink with hot and cold faucet and plumbing

- Storage cabinets above and below counter top





Bedroom for the 40' only

- Bedroom wall
- Bedroom door
- Bedroom closet with sliding doors and shelves


Complete solar system for the 20' and 40' • Polycrystalline silicon panel

- Controller/regulator
- 12v DC light fixture with on/off switch (3 for the 20' and 6 for the 40')
- Circuit breaker or fuse panel
- 12v DC adapter plug (to recharge cellular phone)
- (100 amp) maintenance-free batteries

Decorative roof for the 20' and 40'

• Complete fiberglass roof shipped inside unit





Six showers with four sinks



